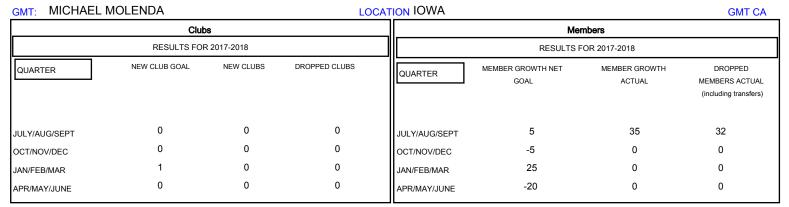
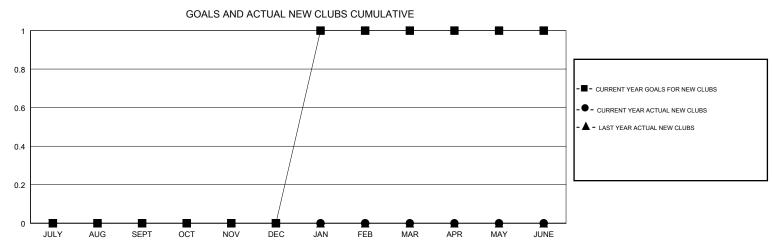


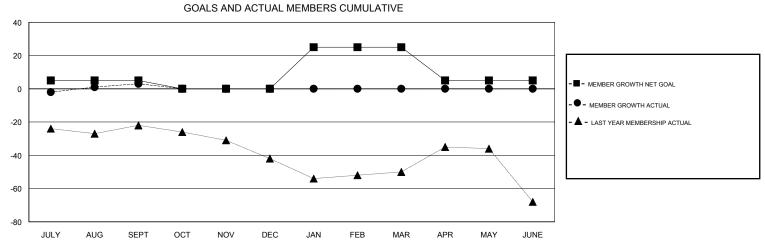
## MONTHLY MEMBERSHIP PROGRESS REPORT

## District 9 NE

Results as of: 09/30/2017







DROPPED CLUBS: 0		20 CLUBS OF 46 ADDED 1 OR MORE NEW MEMBERS	GENDER DISTRIBUTION           MALE         1,071 (79.63%)           FEMALE         274 (20.37%)	
DROPPED MEMBERS			Women Percentage Fiscal Year Goal: 22%	
DECEASED	7	CLICK HERE FOR CUMULATIVE MEMBERSHIP DATA	TOTAL FAMILY UNIT MEMBERS	163
CLUB CANCELLED	0			83
OTHER	25		FAMILY MEMBERS PAYING HALF DUES	
TOTAL	32			